

# Oracle





#### What you will need:







**Batteries** 



Cardboard



Transparent paper



Scissors



(Transparent 10 cm [4"])



Rubber band



**Stickers** 

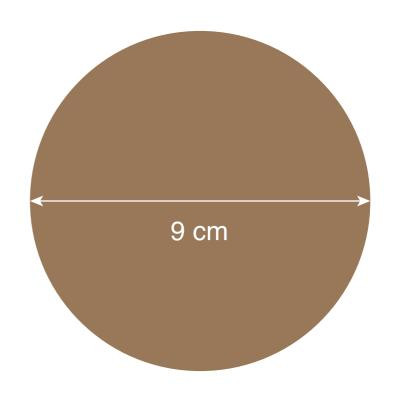








Cut a circle of 9 cm [3,5"] diameter out of the cardboard.











Decorate the cardboard as you like. For example, you can wrap it in transparent paper.



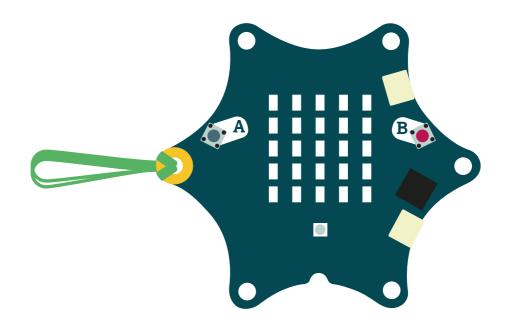








Attach a rubber band to the Pin 0 of your Calliope mini.

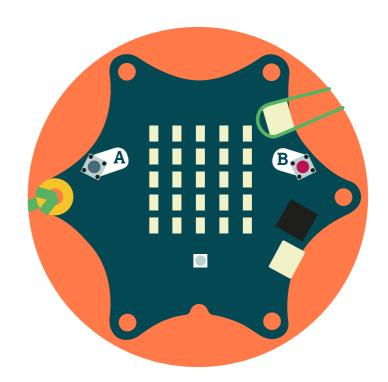








Fasten your Calliope mini to the cardboard by putting the rubber band around the cardboard disc and tightening it e.g. around a Grove connector.















Decorate your ball with colorful stickers.

Finally, connect the battery compartment to your Calliope mini and insert everything into the ball.

